







Conservation | Appendix G: Natural Resources

Department of Defense (DoD) installations are rich in natural resources, including wetlands, rare ecosystems and flora, and threatened and endangered species. Through conservation efforts, DoD maintains the land, water, and airspace needed for military readiness while protecting these assets for current and future generations.

Natural Resource Planning

DoD uses natural resource planning to support conservation efforts. Natural resource planning ensures that operational requirements are met while minimizing harmful effects on valuable assets. Installations inventory natural resources to properly determine management needs, characteristics of these resources, and constraints related to military training and testing activities.

As amended in 1997, the Sikes Act of 1960 requires DoD to prepare and implement an Integrated Natural Resources Management Plan (INRMP) for each installation with significant natural resources. An INRMP is a comprehensive plan used to manage installation natural resources. The INRMP describes how natural resources will be managed to ensure the sustained use of a natural landscape for military mission needs in compliance with applicable laws and regulations.

INRMPs required by the Sikes Act must be prepared in cooperation with the U.S. Fish and Wildlife Service (USFWS) and the state fish and wildlife agency for the state in which the installation is located. The completed and approved INRMP must reflect "mutual agreement" of the installation, the USFWS, and the state fish and wildlife agency concerning provisions of the INRMP addressing the "conservation, protection, and management of fish and wildlife resources."

At least once every five years, the installation, in conjunction with the USFWS and the state fish and wildlife agency, must conduct a formal review of the INRMP for "operation and effect," and assess the need for a revision or an update. The purpose of "operation and effect" is to determine whether or not the INRMP is working or functioning and having the intended results.

Depending on the specific situation, this could result in:

- No Action Needed.
- ▶ Update Needed—An update involves selected portions of an existing INRMP that do not result in changes to goals or objectives, and that do not result in measurable changes to the ecosystem and its integrity. Updates may be prepared instead of revisions if that is determined appropriate and agreed to by USFWS, the appropriate state fish and wildlife agency, and the installation.
- Revision Needed—A revision replaces the existing INRMP, and, if it is determined to be necessary, the process of revising an INRMP is subject to similar procedures of staffing and coordination as the development of the original document.

Additionally, DoD policy requires that installations conduct annual reviews in cooperation with USFWS and state fish and wildlife agency in order to review the goals and objectives of the INRMP, as well as to establish a realistic schedule for undertaking proposed actions. These reviews may be useful in expediting or, in appropriate cases, substituting the normal 5-year reviews (provided these regular reviews are resonably comprehensive, and the written documentation evidences the parties' mutual agreement).

Installations also identify the management needs of threatened and endangered species during the natural resource planning process. The Endangered Species Act (ESA) of 1973 protects plant and animal species at risk of extinction. Hundreds of threatened and endangered species inhabit DoD lands. DoD is required to protect these species by preserving the habitat crucial to their survival.

Any area that is essential to the conservation of a species can be designated as "critical habitat." The FY2004 National Defense Authorization Act modified the ESA critical habitat provision to allow an approved INRMP to be used by the Department of the Interior in lieu of a critical

habitat designation. INRMPs can be more effective than the critical habitat designation because they provide a more holistic approach to species conservation and provide greater flexibility for installations to manage land and assets.

Legacy Resource Management Program

The Legacy Resource Management Program (Legacy Program) attempts to balance the use of DoD lands for military testing and training with the need to protect natural and cultural resources. Since its establishment by Congress in 1990, the Legacy Program has provided funding for projects that emphasize leadership in exploring new ideas and implementing innovative technologies for natural and cultural resource management. Under the program, DoD installations work in partnership with federal, state, and local agencies and private groups to conserve natural and cultural assets in a cost-effective and technically sound manner.

Legacy Program projects focus on integrated natural resource management, national and international conservation initiatives, historic preservation, invasive species control, monitoring and predicting migratory patterns of birds, range sustainability, regional ecosystem management, and cooperative conservation. Using Legacy funds, DoD has implemented multiple projects related to these topic areas: a course titled "Maintaining and Implementing Sustainable INRMPs," and the State Wildlife Action Plan (SWAP)/INRMP Integration Workshop series.

One such project is a course titled "Maintaining and Implementing Sustainable INRMPs." The INRMP Implementation course lasts two and a half days and discusses topics such as the Sikes Act history, maintenance and implementation of sustainable INRMPs, cooperative management, major current natural resources, public involvement, and funding sources. The course is designed for installation natural resource managers; USFWS personnel; and state fish and wildlife agency personnel whose work

involves installations, the Sikes Act, and INRMPs. The course integrates exercises, group discussions and, when possible, a range tour to illustrate natural resource issues on military lands. By the conclusion of the course, participants have a better understanding of the roles, responsibilities, and expectations of the Sikes Act, as well as enhanced relationships with new colleagues in other agencies. To date, the course has been held three times, with a fourth planned for early March 2008.

A second Legacy-funded program is the SWAP/INRMP Integration Workshops, which bring together the same groups of participants as the INRMP implementation course, albeit with a different focus. Held regionally around the country, the workshop is used to identify how DoD, state wildlife agencies, and other relevant agencies can coordinate with each other to identify solutions to problems relating to SWAPs and INRMPs in a particular region. Four workshops have been completed to date, with a fifth planned for early June 2008. In bringing together stakeholders to discuss key natural resource issues and by creating regional pilot projects, DoD aims to improve the overall management of natural resources in the region.

These are just two of many Legacy-funded DoD projects worth highlighting. The Department has made tremendous progress in migratory bird management through the Partners in Flight program, funded primarily with Legacy funds. In addition, DoD has leveraged the Legacy Program to make significant investments in advancing ecosystem management in places such as the Chesapeake Bay and the Sonoran Desert. In total, the Legacy Program funded 74 projects in FY2007, totaling \$7.1 million to conserve and protect natural and cultural resources on military installations in a manner consistent with sustaining mission readiness.

DoD

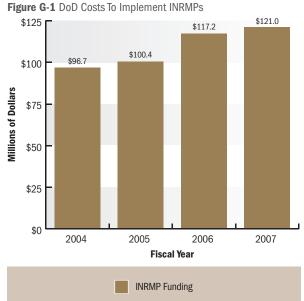
In FY2007, DoD spent a total of \$121.0 million to develop and implement INRMPS, as illustrated in Figure G-1 alongside INRMP costs for the previous three years. Figure G-2 shows that DoD has reviewed and revised 91 percent of required INRMPs, meaning 91 percent of INRMPs are updated and approved.

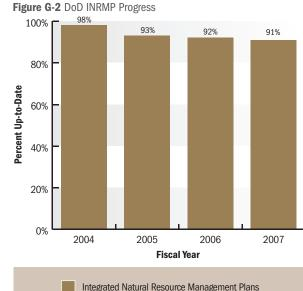
Some installations that have reported INRMPs in the past may no longer be required to do so if the installation has closed, is in the process of closing, no longer meets the criteria for requiring an INRMP, or the Components combined formerly separate INRMPs into new regional INRMPs. For example, the Navy has combined multiple INRMPs into one at the Point Loma complex. Additionally, these percentages also reflect the fact that some installations may have been added if it was determined that they contained significant natural resources.

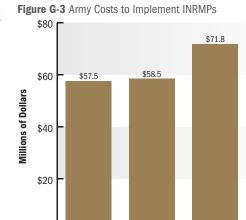
Army

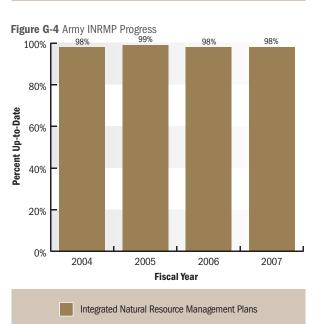
The Army is committed to managing, protecting, and restoring the natural resources on its installations. Army installations are developing and implementing INRMPs in accordance with the military mission and other installations' management plans and processes. As seen in Figure G-3, the Army spent \$71.4 million in FY2007 to develop and implement these INRMPs. Figure G-4 shows that 98 percent of installations requiring INRMPs completed updated INRMPs. This percentage has held relatively stable for Army INRMPs over the last four years.

The Army's natural resource stewardship continues to benefit from the Legacy Program. One successful Legacy-funded project to highlight in FY2007 was the establishment of a North Carolina Weed Management Area.









\$71.4 \$0 2004 2005 2006 2007 **Fiscal Year INRMP** Funding

Navy

Navy installations are often rich in natural assets, including threatened and endangered species, wetlands, and rare ecosystems. The Navy's Natural Resources Program provides a framework for managing these natural assets and achieves an overall balance between military readiness and environmental preservation.

Navy installations develop INRMPs to document the natural assets unique to each installation and balance them with mission requirements, as well as recreational and other land use activities. All installation INRMPs are developed and kept current by a group of stakeholders, including training and operations personnel, and are subject to an annual review. In FY2007, the Navy spent \$6.1 million to fund development and implementation of INRMPs, which is displayed in Figure G-5. All Navy installations requiring INRMPs had updated and approved plans. Navy's progress updating INRMPs since FY2004 is illustrated in Figure G-6.

The Legacy Program continued to assist the Navy with the protection of natural and cultural resources while supporting military readiness. Among other projects, the Navy used FY2007 Legacy funds to conduct a biodiversity survey of marine communities and non-native species in Hawaii.

Marine Corps

The Marine Corps is committed to protecting natural resources on its installations. Marine Corps installations develop INRMPs to document the natural assets unique to each installation and manage them to balance mission requirements with recreational and other land use activities. Figure G-7 shows that the Marine Corps spent \$14.2 million in FY2007 to fund the implementation of INRMPs. This is a rather substantial increase of \$2.0 million from last year. As of FY2007, 94 percent of required Marine Corps installation INRMPs had been updated and approved, as illustrated in Figure G-8.

Figure G-5 Navy Costs to Implement INRMPs

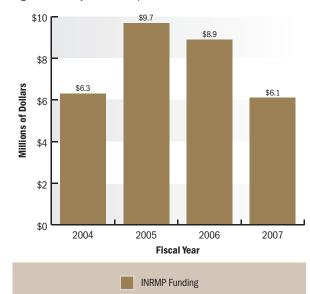
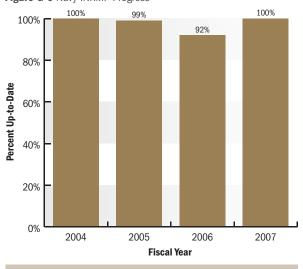


Figure G-6 Navy INRMP Progress



Integrated Natural Resource Management Plans

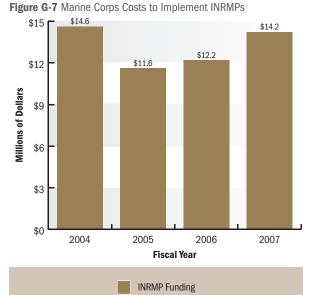
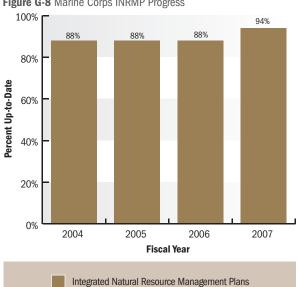


Figure G-8 Marine Corps INRMP Progress



Integrated Natural Resource Management Plans

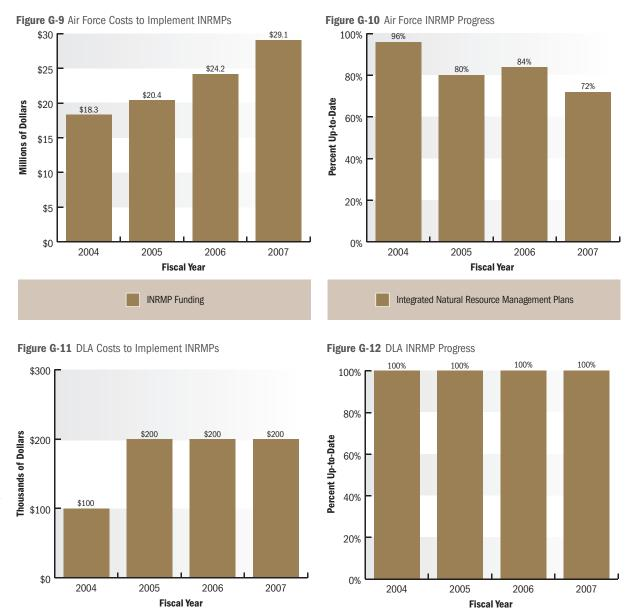
Air Force

The Air Force protects the natural assets located on or near its installations through its Natural Resources Program. Implementation of the Air Force's natural infrastructure management strategy has yielded conservation benefits for DoD, as well as neighboring communities and the environment. Since FY2004, the Air Force has made increasing investments to implement INRMPs. As illustrated in Figure G-9, the Air Force obligated \$29.1 million in FY2007 to fund INRMPs. As illustrated in Figure G-10, 72 percent of Air Force installations requiring INRMPs had up-to-date and approved plans in FY2007.

The Air Force uses the Legacy Program to assist in protecting and enhancing resources while supporting military readiness. This program allows the Air Force to fund mission-oriented and cooperative conservation projects that may not be otherwise possible. In FY2007, for instance, the Air Force used Legacy funds to assess Bird Wildlife Aircraft Strike Hazard risk potential of migrating ospreys in the Mid-Atlantic. The Air Force will continue to examine requirements and opportunities for appropriate Legacy Program funds in the future.

DLA

The Defense Logistics Agency (DLA) is committed to protecting the natural assets located on or near its installations, including plant and animal life, rivers, and wetlands. DLA's Natural Resources Program provides policy and funding to ensure the preservation of military and American heritage. DLA works hard to maintain and preserve natural assets, including threatened and endangered species, wetlands, and rare ecosystems. DLA installations prepare and implement INRMPs to manage and maintain natural resources, fish and wildlife conservation, forestry, land management, outdoor recreation, and mission needs. Figure G-11 shows that DLA spent \$200,000 in FY2007 to fund development and implementation of INRMPs. DLA continues to demonstrate full compliance with INRMP update requirements, as displayed in Figure G-12.



Defense Environmental Programs
Fiscal Year 2007 Annual Report to Congress G

INRMP Funding

Sikes Act Data

The Sikes Act, amended in 1997, requires DoD installations to prepare INRMPs. These INRMPs assist base commanders in conserving and rehabilitating natural resources while supporting the military mission. Installations must formally review and update these plans as necessary every 5 years. Installations are required to report the status of INRMPs annually.

Figures G-13 through G-17 display the status of DoD's commitment to the Sikes Act by Component. Status includes the date in which the most recent INRMP 5-year review was approved, date in which the next INRMP 5-year review is due, and the amount of funding spent to implement projects required in the INRMP.

Installations are committed to coordinating with the USFWS and appropriate state fish and wildlife agencies concerning natural resource management. This effort ensures that DoD, USFWS, and state agencies concur on resource management practices and provides DoD with access to the expert knowledge of USFWS and state agencies.

In FY2006, DoD entered into a memorandum of understanding (MOU) with USFWS and the Association of Fish and Wildlife Agencies (AFWA) to formalize the cooperative relationship of the three parties. The MOU traces the background of relevant legislation and the history of DoD's relationship with USFWS and AFWA in managing natural resources, and states each party's roles and responsibilities.

Figure G-13 Army Sikes Act Status*

Army							
Installation Name	State	Most Recent INRMP	Next INRMP Due	Meets Requirements	Coordination with FWS	Coordination with the State	INRMP Funding
Fort Greely	AK	September 2001	September 2008	Υ	Υ	N	\$0
Fort Richardson	AK	April 2007	April 2012	Υ	Υ	Υ	\$1,767,700
Fort Wainwright	AK	April 2007	April 2012	Υ	Υ	Υ	\$2,967,900
Stewart River Training Area	AK	June 2001	September 2008	Υ	Υ	Υ	\$103,625
Anniston Army Depot	AL	November 2006	January 2012	Υ	N	Υ	\$182,506
Fort Rucker	AL	March 2003	January 2008	Υ	Υ	Υ	\$187,838
Pelham Range (Formerly Fort McClellan)	AL	June 2007	June 2012	Υ	Υ	Υ	\$0
Redstone Arsenal	AL	October 2002	October 2007	Υ	Υ	Υ	\$50,000
Camp J.T. Robinson	AR	October 2004	October 2009	N	Υ	Υ	\$75,750
Fort Chaffee	AR	October 2001	December 2008	N	Υ	N	\$195,000
Pine Bluff Arsenal	AR	July 2007	July 2012	Υ	Υ	Υ	\$75,000
Camp Navajo	AZ	N/A	December 2007	Υ	N	N	\$270,000
Florence Military Reservation	AZ	N/A	December 2007	Υ	N	N	\$3,997
Fort Huachuca	AZ	February 2007	February 2012	Υ	Υ	Υ	\$1,310,000
Yuma Proving Ground	AZ	February 2003	February 2008	Υ	Υ	Υ	\$153,000
Camp Roberts Training Site Materials Testing Center-H	CA	February 2007	February 2012	Υ	Υ	N	\$0
Camp San Luis Obispo	CA	February 2007	February 2012	Υ	Υ	N	\$0

Y = Complete N = Not Complete, but Required N/A = Not Applicable

^{*} Excludes BRAC 2005 installations.

Army, cont.							
Installation Name	State	Most Recent INRMP	Next INRMP Due	Meets Requirements	Coordination with FWS	Coordination with the State	INRMP Funding
Fort Hunter Liggett	CA	April 2005	April 2010	Υ	Υ	Υ	\$890,000
Fort Irwin	CA	July 2006	July 2011	Y	Υ	Υ	\$2,241,000
Parks Reserve Forces Training Area	CA	October 2006	October 2011	Υ	Υ	Υ	\$140,000
Presidio Of Monterey	CA	February 2007	December 2012	Υ	Υ	Υ	\$18,000
Sierra Army Depot	CA	August 2001	December 2008	Υ	N	N	\$20,000
Fort Carson (Includes Pinon Canyon Maneuver Site)	CO	July 2007	July 2012	Υ	Υ	Υ	\$537,455
Pueblo Chemical Depot	CO	July 2001	October 2007	Υ	N	Υ	\$177,000
Camp Hartell	CT	June 2006	June 2011	Υ	Υ	Υ	\$0
Camp Rell	СТ	June 2006	June 2011	Υ	Υ	Υ	\$0
East Haven Rifle Range	CT	June 2006	June 2011	Υ	Υ	Υ	\$2,900
Stones Ranch Military Reservation	СТ	June 2006	June 2011	Υ	Υ	Υ	\$35,500
Bethany Beach Training Site	DE	July 2001	February 2008	Υ	Υ	Υ	\$0
New Castle Rifle Range/Training Site	DE	July 2001	February 2008	Υ	Υ	Υ	\$0
Camp Blanding	FL	July 2007	July 2012	Υ	Υ	Υ	\$117,491
Miramar-Snake Creek Training Site	FL	August 2006	August 2011	Υ	Υ	Υ	\$55,000
Fort Benning	GA	July 2005	October 2010	Υ	Υ	Υ	\$3,825,000
Fort Gordon	GA	January 2007	January 2012	Υ	Υ	Υ	\$580,000
Fort Stewart	GA	July 2005	July 2010	Υ	Υ	Υ	\$1,209,900
Dillingham Military Reservation	HI	August 2001	October 2007	Υ	Υ	Υ	\$0
Kahuku Training Area	HI	August 2001	October 2007	Υ	Υ	Υ	\$254,628
Kawailoa Training Area	HI	August 2001	October 2007	Υ	Υ	Υ	\$1,188,264
Keaukaha Military Reservation	HI	September 2007	September 2012	Υ	Υ	Υ	\$17,187
Kekaha Rifle WETS	HI	September 2007	September 2012	Υ	Υ	Υ	\$17,187
Makua Training Area	HI	August 2001	October 2007	Υ	Υ	Υ	\$4,410,210
Pohakuloa Training Area	HI	August 2001	October 2007	Υ	Υ	Υ	\$3,907,836
Schofield Barracks	HI	August 2001	October 2007	Υ	Υ	Υ	\$1,782,396
Ukumehame WETS	HI	September 2007	September 2012	Υ	Υ	Υ	\$17,187
Wiaawa Gulch (Pearl City)	HI	September 2007	September 2012	Υ	Y	Υ	\$17,187
Camp Dodge Training Site	IA	October 2007	March 2012	Υ	Υ	Υ	\$16,682
Iowa Army Ammunition Plant	IA	May 2007	April 2012	Υ	Υ	Υ	\$490,000
Orchard Range Training Site	ID	October 2006	October 2011	Υ	Υ	Υ	\$954,149

Fiscal Year 2007 Annual Report to Congress G-7 **Defense Environmental Programs**

^{*} Excludes BRAC 2005 installations.

Army, cont.							
Installation Name	State	Most Recent INRMP	Next INRMP Due	Meets Requirements	Coordination with FWS	Coordination with the State	INRMP Funding
Joliet Local Training Area	IL	May 2007	May 2012	Υ	Y	Υ	\$90,000
Marseilles	IL	October 2006	October 2011	N	Υ	Υ	\$0
Rock Island Arsenal	IL	January 2006	January 2011	Υ	Υ	Υ	\$0
Sparta Training Site	IL	May 2006	May 2011	Υ	Y	Υ	\$33,600
88th Regional Command-Kingsbury LTA	IN	November 2004	November 2009	Υ	Υ	Υ	\$603,810
Atterbury Training Site/ Camp Atterbury	IN	July 2007	July 2011	Υ	Υ	Υ	\$0
Indiana Army Ammunition Plant (Excess Installation - Transferring Property)	IN	December 1996	N/A	Υ	N	N	\$0
Fort Leavenworth	KS	March 2006	March 2011	Υ	Υ	Υ	\$135,000
Fort Riley	KS	June 2006	June 2011	Υ	Υ	Υ	\$1,717,348
Smokey Hill Training Area, Salina	KS	November 2001	November 2007	Υ	Υ	Υ	\$33,905
Artemus	KY	January 2003	January 2008	Υ	Υ	Υ	\$0
Bluegrass Army Depot	KY	October 2006	August 2011	Υ	N	Υ	\$267,600
Eastern Kentucky Wets	KY	January 2003	January 2008	Υ	Υ	Υ	\$0
Fort Campbell	KY	December 2003	December 2008	Υ	Υ	Υ	\$350,000
Fort Knox	KY	April 2005	April 2010	Υ	Υ	Υ	\$98,000
W.H. Ford Regional Training Center	KY	January 2003	January 2008	Υ	Υ	Υ	\$83,882
Camp Beauregard	LA	September 2006	September 2011	Υ	Υ	Υ	\$55,200
Camp Minden (Formerly Louisiana Army Ammunition Plant)	LA	September 2006	September 2011	Υ	N	Υ	\$48,300
Camp Villere Training Site	LA	September 2006	September 2011	Υ	Υ	Υ	\$34,500
Fort Polk	LA	September 2005	September 2010	Υ	Υ	Υ	\$1,226,624
Camp Edwards	MA	August 2001	February 2008	Υ	Υ	Υ	\$15,000
Devens Reserve Forces Training Area	MA	October 2005	October 2010	Υ	Υ	Υ	\$50,000
Aaron Strauss Area	MD	August 2001	December 2007	Υ	Υ	Υ	\$0
Aberdeen Proving Ground	MD	August 2001	May 2008	Υ	Υ	Υ	\$3,070,543
Fort Detrick	MD	October 2007	October 2012	Υ	Υ	Υ	\$166,340
Fort George G. Meade	MD	August 1999	June 2008	Υ	N	Υ	\$0
US Army Research Laboratory Adelphi	MD	May 2002	June 2008	Υ	Υ	Υ	\$0
Caswell Training Site	ME	October 2006	October 2011	Υ	Υ	Υ	\$0
Hollis Plains Training Site	ME	June 2007	June 2012	Υ	Υ	Υ	\$0
Riley-Bog Brook Training Site	ME	February 2007	September 2012	Υ	Υ	Υ	\$0
Camp Grayling	MI	January 2007	January 2012	Υ	Υ	Υ	\$0

Y = Complete N = Not Complete, but Required N/A = Not Applicable

^{*} Excludes BRAC 2005 installations.

Army, cont.							
Installation Name	State	Most Recent INRMP	Next INRMP Due	Meets Requirements	Coordination with FWS	Coordination with the State	INRMP Funding
Fort Custer Training Center	MI	September 2007	September 2012	N	Υ	Υ	\$201,800
Camp Ripley	MN	December 2003	October 2007	Υ	N	Υ	\$50,000
Twin Cities Training Site Arden Hills	MN	September 2007	September 2012	Y	N	Υ	\$20,000
Camp Clark	МО	October 2001	October 2008	N	Υ	N	\$0
Camp Crowder	МО	October 2001	October 2008	Y	N	N	\$0
Fort Leonard Wood	МО	October 2000	November 2007	Υ	Υ	Υ	\$130,000
Lake City Army Ammunition Plant	МО	April 1998	November 2007	Y	Υ	N	\$0
Macon Training Site	МО	October 2001	October 2008	Y	N	N	\$685
Truman Reservoir Training Site	МО	October 2001	October 2008	Y	Υ	N	\$0
Wappapello Training Site	МО	October 2001	October 2008	Y	Υ	N	\$33,800
Camp McCain Training Site	MS	August 2001	December 2007	Y	Υ	Υ	\$35,000
Camp Shelby	MS	August 2001	December 2007	Υ	Υ	Υ	\$1,132,600
Fort Harrison	MT	October 2001	June 2008	Υ	Υ	Υ	\$27,500
Limestone Hills Training Range	MT	October 2001	June 2008	Y	Υ	Υ	\$42,500
Camp Butner Training Site	NC	September 2006	September 2011	Υ	Υ	Υ	\$163,000
Fort Bragg	NC	November 2001	December 2007	Υ	Υ	Υ	\$5,353,333
Military Ocean Terminal Sunny Point	NC	N/A	January 2008	Υ	N	N	\$0
Camp Grafton	ND	May 2007	May 2012	Υ	Υ	Υ	\$100,052
Garrison Training Site	ND	May 2006	May 2011	Υ	Υ	Υ	\$1,000
89th Regional Readiness Command-Mead LTA	NE	July 2007	July 2012	Υ	Υ	Υ	\$333,018
Camp Ashland Training Site	NE	December 2005	December 2010	Υ	Υ	Υ	\$120,800
Hastings Training Site	NE	October 2004	October 2009	Υ	Υ	Υ	\$0
Mead Training Site	NE	December 2005	December 2010	Υ	Υ	Υ	\$0
Fort Dix	NJ	October 2007	October 2012	Υ	Υ	Υ	\$677,874
Picatinny Arsenal	NJ	May 2001	December 2007	Υ	Υ	Υ	\$0
Sea Girt Training Center	NJ	June 2006	June 2011	Υ	Υ	Υ	\$64,973
Camel Tracks	NM	May 2007	May 2012	Υ	Υ	Υ	\$28,500
Carlsbad Training Site	NM	May 2007	May 2012	Υ	Υ	Υ	\$28,500
Deming Training Site	NM	May 2007	May 2012	Υ	Υ	Υ	\$28,500
Roswell Training Site	NM	May 2007	May 2012	Υ	Υ	Υ	\$28,500

* Excludes BRAC 2005 installations.

Fiscal Year 2007 Annual Report to Congress G-9 **Defense Environmental Programs**

Army, cont.							
Installation Name	State	Most Recent INRMP	Next INRMP Due	Meets Requirements	Coordination with FWS	Coordination with the State	INRMP Funding
White Sands Missile Range	NM	November 2001	November 2008	Υ	N	Υ	\$3,000,000
Hawthorne Army Ammunition Plant	NV	July 2004	July 2009	Υ	Υ	Υ	\$0
Stead Training Site	NV	July 2006	July 2011	Υ	Υ	Υ	\$0
Camp Smith Training Site	NY	June 2006	June 2011	Y	Y	Υ	\$45,000
Fort Drum	NY	November 2001	December 2007	Υ	Y	Υ	\$681,709
Guilderland Local Training Area	NY	June 2006	June 2011	Υ	Y	Υ	\$5,000
West Point Military Reservation	NY	January 2004	January 2009	Υ	N	Υ	\$347,800
Youngstown Training Site	NY	June 2006	June 2011	Υ	Y	Υ	\$0
Newton Falls Training Site (Formerly Ravenna Army Ammunition Plant)	ОН	October 2006	November 2011	Υ	Υ	Υ	\$0
Camp Gruber Training Site	OK	May 2005	May 2010	Υ	N	Υ	\$95,000
Fort Sill	OK	June 2007	June 2012	Υ	Υ	Υ	\$1,182,318
McAlester Army Ammunition Plant	OK	August 2005	August 2010	Υ	Υ	Υ	\$160,000
Camp Adair / Corvallis	OR	July 2007	May 2012	Υ	N	Υ	\$5,000
Camp Rilea	OR	June 2001	December 2009	Υ	Υ	N	\$21,000
Central Oregon Training Site	OR	October 2001	December 2009	Υ	Υ	N	\$0
99th Regional Readiness Command Headquarters (Geveva Local Training Area)	PA	October 2004	October 2009	Υ	Υ	Y	\$121,000
Fort Indiantown Gap	PA	July 2006	July 2011	Υ	Υ	Υ	\$445,212
Letterkenny Army Depot	PA	February 2001	February 2008	Y	Y	Υ	\$204,000
Raven Rock Site	PA	May 2005	May 2010	Υ	Y	N	\$3,000
Camp Santiago Training Site	PR	November 2005	November 2010	Υ	Υ	Υ	\$410
Fort Buchanan	PR	March 2005	March 2010	Y	Y	Υ	\$0
Camp Fogarty Training Site	RI	August 2007	August 2012	Υ	Υ	Υ	\$0
Clark Hills Training Site	SC	October 2000	October 2008	Υ	Y	Υ	\$10,000
Fort Jackson	SC	June 2004	June 2009	Υ	Υ	Υ	\$1,200,000
Leesburg Training Site	SC	October 2001	June 2008	Υ	Υ	Υ	\$180,750
Austin Training Area	SD	February 2006	February 2011	Y	Y	Υ	\$0
Camp Rapid Materials Testing Area/ West Camp	SD	August 2007	August 2012	Y	N	Y	\$21,000
Catoosa Training Site	TN	October 2005	June 2011	Υ	N	N	\$60,500
Grubbs/Kyle Training Site (Formerly Smyrna Training Site)	TN	June 2006	June 2011	Y	N	N	\$95,500
Holston Army Ammunition Plant	TN	October 2000	October 2008	Υ	Υ	Υ	\$40,000

Y = Complete N = Not Complete, but Required N/A = Not Applicable

Army, cont.

^{*} Excludes BRAC 2005 installations.

Army, cont.							
Installation Name	State	Most Recent INRMP	Next INRMP Due	Meets Requirements	Coordination with FWS	Coordination with the State	INRMP Funding
Milan Army Ammunition Plant	TN	June 2005	June 2010	N	Υ	Υ	\$320,961
Milan Training Site	TN	October 2005	June 2010	Y	Υ	N	\$0
Tullahoma Training Site	TN	August 2007	August 2012	Υ	Υ	N	\$10,000
Camp Bowie (state and federal lands)	TX	June 2007	June 2012	Υ	Υ	Υ	\$199,543
Camp Bullis	TX	October 2007	October 2012	Y	Υ	Υ	\$475,000
Camp Maxey	TX	June 2007	June 2012	Y	Υ	Υ	\$228,692
Camp Swift Training Site	TX	March 2007	May 2012	Υ	Υ	Υ	\$227,818
Fort Bliss	TX	October 2006	October 2011	Υ	Υ	Υ	\$869,000
Fort Hood	TX	October 2006	October 2011	Υ	Υ	Υ	\$5,871,000
Fort Sam Houston	TX	October 2007	October 2012	Y	Υ	Υ	\$475,000
Fort Walters	TX	March 2007	March 2012	Υ	Υ	Υ	\$51,347
Red River Army Depot	TX	September 2007	September 2012	Υ	Υ	Υ	\$515,798
Camp Williams/ Riverton Materials Training Area-L	UT	June 2007	October 2011	Υ	Υ	Υ	\$49,877
Dugway Proving Ground	UT	September 2007	September 2012	Υ	Υ	Υ	\$0
OMS 10B/Saint George	UT	June 2007	June 2012	Υ	Υ	Υ	\$49,877
Tooele Army Depot	UT	May 2007	May 2012	Υ	Υ	Υ	\$110,000
Fort A.P. Hill	VA	May 2007	May 2012	Υ	Υ	Υ	\$42,493
Fort Belvoir	VA	October 2007	October 2012	Υ	Υ	Υ	\$446,000
Fort Eustis	VA	September 2005	September 2010	Υ	Υ	Υ	\$349,316
Fort Lee	VA	September 2007	September 2012	Υ	Υ	Υ	\$90,000
Fort Pickett	VA	September 2001	December 2007	Υ	N	Υ	\$643,150
Fort Story	VA	February 2006	February 2011	Υ	Υ	Υ	\$5,000
Radford Army Ammunition Plant	VA	June 2005	June 2010	Υ	Υ	Υ	\$50,600
Camp Johnson	VT	October 2006	October 2011	Υ	Υ	Υ	\$50,000
Ethan Allen Firing Range	VT	September 2001	November 2007	Υ	Υ	N	\$275,000
Fort Lewis	WA	December 2007	December 2012	Υ	Υ	Υ	\$750,000
Yakima Training Center	WA	January 2002	August 2008	Υ	N	N	\$2,481,100
Badger Army Ammunition Plant (Transferring Property)	WI	June 1999	N/A	Υ	N	Υ	\$0
Fort McCoy	WI	February 2006	February 2011	Υ	Υ	Υ	\$1,724,772
Training Site Camp Wismer	WI	October 2007	October 2012	Υ	N	N	\$11,200

^{*} Excludes BRAC 2005 installations.

Army, cont.							
Installation Name	State	Most Recent INRMP	Next INRMP Due	Meets Requirements	Coordination with FWS	Coordination with the State	INRMP Funding
Camp Dawson	WV	January 2007	January 2012	Υ	Υ	N	\$88,000
Camp Guernsey	WY	August 2001	October 2007	Υ	Υ	N	\$11,200
Lander Training Site/Local Training Area	WY	August 2001	January 2008	Υ	N	Υ	\$0
Lovell Local Training Area	WY	August 2001	January 2008	Υ	Υ	Υ	\$11,000
Sheridan Local Training Area	WY	August 2001	January 2008	Υ	N	Υ	\$40,000

Y = Complete N = Not Complete, but Required N/A = Not Applicable

Figure G-14 Navy Sikes Act Status

Navy							
Installation Name	State	Most Recent INRMP	Next INRMP Due	Meets Requirements	Coordination with FWS	Coordination with the State	INRMP Funding
Flagstaff, Naval Observatory	AZ	April 2002	April 2007	Υ	Υ	Υ	\$15,000
China Lake, Naval Air Weapons Station	CA	February 2002	February 2007	Y	Υ	Y	\$79,000
Concord Detatchment, Naval Weapons Station Seal Beach	CA	October 2005	October 2010	Y	Υ	Y	\$0
Corona, Naval Warfare Assessment Station	CA	June 2005	June 2010	Y	Υ	Υ	\$0
Coronado, Naval Base	CA	April 2002	April 2007	Υ	Υ	Υ	\$729,587
Dixon, Naval Transmitting Facility	CA	June 2003	June 2008	Υ	Υ	Υ	\$0
El Centro, Naval Air Field	CA	September 2001	September 2006	Y	Υ	Υ	\$0
Fallbrook Detatchment, Naval Weapons Station Seal Beach	CA	May 2006	May 2011	Υ	Υ	Υ	\$0
Lemoore, Naval Air Station	CA	March 2002	March 2007	Υ	Υ	Υ	\$45,111
Monterey, Naval Postgraduate School	CA	March 2002	February 2007	Υ	Υ	Υ	\$12,000
Outlying Field San Nicolas Island	CA	August 2006	August 2011	Υ	Υ	Υ	\$0
Point Loma, Naval Base	CA	May 2002	May 2007	Υ	Υ	Υ	\$123,259
Point Mugu, Naval Base	CA	March 2002	March 2007	Υ	Υ	Υ	\$390,500
Port Hueneme, Naval Base	CA	March 2002	March 2007	Υ	Υ	Υ	\$0
San Clemente Island, Naval Auxiliary Landing Field	CA	March 2002	March 2007	Υ	Υ	Υ	\$3,482,115
San Diego Bay	CA	March 2002	March 2007	Υ	Υ	Υ	\$64,156
San Diego, Naval Base	CA	April 2002	April 2007	Υ	Υ	Υ	\$25,000
San Diego, Naval Medical Center	CA	July 2002	July 2007	Y	Υ	Y	\$0
San Pedro, Naval Supply Center Fuel Depot	CA	September 2002	September 2007	Υ	Υ	Υ	\$0
Seal Beach, Naval Weapons Station	CA	June 2001	June 2006	Y	Υ	Υ	\$14,382
New London, Naval Submarine Base	СТ	April 2004	April 2009	Υ	Υ	Υ	\$0
Naval District Washington Complex	DC	December 2001	December 2006	Υ	Υ	Υ	\$0

Y = Complete N = Not Complete, but Required N/A = Not Applicable

^{*}Excludes BRAC 2005 installations.

Navy, cont.							
Installation Name	State	Most Recent INRMP	Next INRMP Due	Meets Requirements	Coordination with FWS	Coordination with the State	INRMP Funding
Jacksonville, Naval Air Station	FL	November 2001	November 2006	Υ	Υ	Υ	\$74,042
Key West, Naval Air Station	FL	November 2001	November 2006	Υ	Υ	Υ	\$100,978
Mayport, Naval Station	FL	November 2001	November 2006	Υ	Υ	Υ	\$0
Panama City, Naval Station	FL	November 2001	November 2006	Y	Υ	Υ	\$0
Pensacola, Naval Air Station	FL	December 2001	December 2006	Y	Υ	Υ	\$45,568
Whiting Field, Naval Air Station	FL	December 2001	December 2006	Y	Υ	Υ	\$10,000
Kings Bay, Naval Submarine Base	GA	November 2001	November 2006	Y	Υ	Υ	\$66,529
Commander Naval Activities Guam	GU	November 2001	November 2006	Y	Υ	Υ	\$0
Pacific Missile Range Facility	HI	October 2001	October 2006	Υ	Υ	Υ	\$0
Pearl Harbor, Naval Magazine	HI	January 2002	January 2007	Υ	Υ	Υ	\$142,700
Pearl Harbor, Naval Station	HI	January 2002	January 2007	Υ	Υ	Υ	\$0
Wahiawa Naval Computer And Telecommunications Area Master Station	HI	February 2002	February 2007	Υ	Υ	Υ	\$59,300
Bayview Detatchment, Carderock Naval Surface Warfare Center	ID	July 2004	July 2009	Υ	Υ	Υ	\$0
Great Lakes Naval Station	IL	November 2001	November 2006	Υ	Υ	Υ	\$9,897
Crane, Naval Surface Warfare Center	IN	November 2001	November 2006	Υ	Υ	Υ	\$4,330
New Orleans, Naval Air Station, Joint Reserve Base	LA	November 2001	November 2006	Υ	Υ	Υ	\$42,612
Annapolis, Naval Station Facility	MD	January 2001	January 2006	Υ	Υ	Υ	\$0
Carderock, Naval Station Facility	MD	November 2001	November 2006	Υ	Υ	Υ	\$0
Chesapeake Bay Detatchment, Naval Research Laboratory	MD	September 2003	September 2008	Υ	Υ	Υ	\$0
Indian Head, Naval Station Facility	MD	November 2001	November 2006	Υ	Υ	Υ	\$0
Patuxent River, Naval Air Station	MD	February 2002	February 2007	Υ	Υ	Υ	\$67,038
Brunswick, Naval Air Station	ME	December 2001	December 2006	Υ	Υ	Υ	\$18,000
Rangeley, Naval Survival Evasion Resistance Escape School	ME	March 2002	March 2007	Υ	Υ	Υ	\$0
Gulfport, Naval Construction Battalion Center	MS	September 2001	September 2006	Υ	Υ	Υ	\$0
Meridian, Naval Air Station	MS	June 2000	June 2006	Υ	Υ	Υ	\$0
Pascagoula, Naval Station	MS	November 2001	November 2006	Υ	Υ	Υ	\$0
Harvey Point, Defense Training Area	NC	September 2002	September 2007	Υ	Υ	Υ	\$0
Earle, Naval Weapons Station	NJ	February 2002	February 2007	Υ	Υ	Υ	\$0
Lakehurst, Naval Air Warfare Center	NJ	January 2003	January 2008	Υ	Υ	Υ	\$0
Fallon, Naval Air Station	NV	June 2006	June 2011	Υ	Υ	Υ	\$35,332

Navy, cont.							
Installation Name	State	Most Recent INRMP	Next INRMP Due	Meets Requirements	Coordination with FWS	Coordination with the State	INRMP Funding
Boardman, Naval Weapons System Training Facility	OR	June 1999	June 2006	Υ	Υ	Υ	\$21,412
Willow Grove, Naval Air Station Joint Reserve Base	PA	July 2003	July 2008	Y	Υ	Y	\$1,205
Newport, Naval Station	RI	January 2005	January 2010	Υ	Υ	Υ	\$0
Mid-South, Naval Station	TN	November 2001	November 2006	Y	Υ	Y	\$0
Corpus Christi, Naval Air Station	TX	November 2001	November 2006	Υ	Υ	Υ	\$0
Fort Worth, Joint Air Station, Joint Reserve Base	TX	February 2005	February 2010	Υ	Υ	Υ	\$0
Ingleside, Naval Station	TX	November 2001	November 2006	Υ	Υ	Υ	\$0
Kingsville, Naval Air Station	TX	December 2001	December 2006	Υ	Υ	Υ	\$0
Dahlgren, Naval Support Facility	VA	November 2001	November 2006	Υ	Υ	Υ	\$0
Dam Neck Fleet Combat Training Center	VA	February 2005	February 2010	Υ	Υ	Υ	\$13,096
Little Creek, Naval Air Base	VA	December 2004	December 2009	Υ	Υ	Υ	\$270,959
Norfolk-Northwest Annex, Naval Station	VA	December 2005	December 2010	Υ	Υ	Υ	\$2,436
Oceana, Naval Air Station	VA	November 2001	November 2006	Υ	Υ	Υ	\$12,793
Yorktown, Naval Weapons Station	VA	February 2005	February 2010	Υ	Υ	Υ	\$0
Bangor, Naval Submarine Base	WA	September 2001	September 2006	Υ	Υ	Υ	\$97,341
Bremerton Navy Hospital	WA	February 2005	February 2010	Υ	Υ	Υ	\$0
Everett, Naval Station	WA	November 1998	September 2006	Υ	Υ	Υ	\$0
Indian Island, Naval Magazine	WA	May 1997	May 2006	Υ	Υ	Υ	\$0
Jim Creek, Naval Radio Station	WA	January 2002	January 2007	Υ	Υ	Υ	\$0
Keyport, Naval Undersea Warfare Center	WA	November 2002	November 2007	Υ	Υ	Υ	\$0
Puget Sound, Fleet Industrial Supply Center	WA	March 2003	March 2008	Υ	Υ	Υ	\$0
Whidbey Island, Naval Air Station	WA	April 1996	April 2006	Υ	Υ	Υ	\$0
Sugar Grove, Naval Security Group Activity	WV	June 2003	June 2008	Υ	Υ	Υ	\$28,914

Conservation | Appendix G: Natural Resources

Figure G-15 Marine Corps Sikes Act Status

Marine Corps							
Installation Name	State	Most Recent INRMP	Next INRMP Due	Meets Requirements	Coordination with FWS	Coordination with the State	INRMP Funding
MCAS Yuma BMG Range	AZ	March 2007	March 2012	Υ	Υ	Υ	\$478,000
MCAGCC Twentynine Palms	CA	March 2007	March 2012	Y	Y	Υ	\$3,659,000
MCAS Camp Pendleton	CA	November 2006	November 2011	Υ	Υ	Υ	\$100,000
MCAS Miramar	CA	October 2006	October 2011	Υ	Υ	Υ	\$460,000
MCB Camp Pendleton	CA	March 2007	March 2012	Y	Y	Υ	\$4,253,000
MCLB Barstow	CA	July 2006	July 2011	Υ	Υ	Υ	\$0
MCRC Jacksonville	FL	April 2005	April 2010	Y	Y	Υ	\$0
MCSF Blount Island	FL	July 2007	July 2012	Y	Y	Υ	\$0
MCLB Albany	GA	May 2007	May 2012	Υ	N	Υ	\$2,000
Townsend Range	GA	March 2007	March 2012	Υ	Υ	Υ	\$214,000
MCB Hawaii	HI	November 2006	November 2011	Y	Y	Υ	\$0
MCAS Cherry Point	NC	November 2006	November 2011	Υ	Y	Υ	\$301,000
MCB Camp Lejeune	NC	January 2007	January 2012	Y	Y	Υ	\$2,718,000
MCRC Syracuse	NY	June 2003	June 2008	Y	Υ	Υ	\$41,000
MCAS Beaufort	SC	August 2006	August 2011	Υ	Y	Υ	\$332,000
MCRD Parris Island	SC	May 2007	May 2012	Y	Y	Υ	\$162,000
MCB Quantico	VA	April 2007	April 2012	Υ	Y	Υ	\$1,437,000

Y = Complete N = Not Complete, but Required N/A = Not Applicable

Figure G-16 Air Force Sikes Act Status

Installant Name State (Selection Instactes Sites) May Medication May Continuation May	Air Force							
C1 CES (Infaind Inactive Sites)	Installation Name	State	Most Recent INRMP	Next INRMP Due	Meets Requirements	Coordination with FWS	Coordination with the State	INRMP Funding
61 DES (Interfer Sites) AK October 2000 November 2007 Y Y Y Y Y Y X 0 S 61 DES (North Coastal Sites) AK December 1900 November 2007 Y Y Y Y Y Y X 9 2 X S X S A December 1900 November 2007 Y Y Y Y \$	611 CES (Aleutian Inactive Sites)	AK	May 2001	March 2008	Υ	Y	Υ	\$0
61 CES (North Castal Sites) AK October 2000 November 2007 Y Y Y \$3,338 61 LCES (North Warning toner Range Radar Sites) AK Apecander 2004 January 2008 Y Y Y Y Y \$3,338 611 CES (South Castal Sites) AK April 2004 January 2008 Y Y Y Y Y \$3,208 611 CES (South Castal Sites) AK October 2000 November 2007 Y Y Y Y Y 9 9 611 CES (Southwestern Inactive Sites) AK May 2001 March 2008 Y S 24,20 Y Y<	611 CES (Inland Inactive Sites)	AK	May 2001	March 2008	Y	Υ	Υ	\$0
Section CES (North Warring Long Range Radar Sites)	611 CES (Interior Sites)	AK	October 2000	November 2007	Υ	Υ	Υ	\$0
Company Comp	611 CES (North Coastal Sites)	AK	October 2000	November 2007	Υ	Y	Υ	\$0
611 CES (Southre Coastal Sites) AK October 2000 November 2007 Y Y Y Y SD 611 CES (Southrestern Inactive Sites) AK May 2001 Mach 2008 Y Y Y Y SD 611 CES (Western Inactive Sites) AK May 2001 February 2012 Y Y Y Y Y SD 611 CES (Western Inactive Sites) AK May 2001 February 2012 Y Y Y Y Y ST \$134,615 Clear Air Force Station AK December 1999 November 2007 Y Y Y Y Y \$130,9975 Elmendorf Air Force Base AK June 2001 June 2001 Y Y Y Y Y Y S 9 9 8 8 Y <th< th=""><th>611 CES (North Warning Long Range Radar Sites)</th><th>AK</th><th>December 1999</th><th>November 2007</th><th>Υ</th><th>Υ</th><th>Υ</th><th>\$21,380</th></th<>	611 CES (North Warning Long Range Radar Sites)	AK	December 1999	November 2007	Υ	Υ	Υ	\$21,380
Calific Residence	611 CES (North Warning Short Range Radar Sites)	AK	April 2004	January 2008	Υ	Υ	Υ	\$21,380
Clicar Neturn Inactive Sites)	611 CES (South Coastal Sites)	AK	October 2000	November 2007	Υ	Y	Υ	\$0
Clear Air Force Station AK February 2007 February 2012 Y Y Y \$1\$142.615 Earcekson Air Force Station (611 Ces) AK December 1999 November 2007 Y Y Y Y \$1\$18,080 Eleison Air Force Base AK June 2007 June 2007 Y Y Y Y \$1\$09,975 Elmendorf Air Force Base AK December 1999 December 2007 Y Y Y Y \$64,800 King Salmon Aiport (611 Ces) AK December 1999 December 2007 Y Y Y Y \$64,000 Maxwell Air Force Base AK December 1999 December 2007 Y Y Y Y Y \$6 Little Rock Air Force Base AK February 2007 March 2012 Y Y Y Y Y \$0 \$0 Outseth Force Base AK February 2007 March 2012 Y Y Y Y \$4 \$6 \$6 \$0 \$6 <th>611 CES (Southwestern Inactive Sites)</th> <th>AK</th> <th>May 2001</th> <th>March 2008</th> <th>Y</th> <th>Υ</th> <th>Υ</th> <th>\$0</th>	611 CES (Southwestern Inactive Sites)	AK	May 2001	March 2008	Y	Υ	Υ	\$0
Earsckson Air Force Base	611 CES (Western Inactive Sites)	AK	May 2001	March 2008	Υ	Υ	Υ	\$0
Eleban Air Force Base AK June 2003 May 2008 N Y Y \$109,975 Elmendorf Air Force Base AK June 2007 June 2012 Y Y Y Y \$64,800 Galena Airport (611 Ces) AK December 1999 December 2007 Y Y Y Y Y \$0 \$0 King Salmon Airport (611 Ces) AK December 1999 December 2007 Y Y Y Y Y \$0 \$0 Maxwell Air Force Base AK December 2000 N/A Y Y Y Y \$0 \$0 \$0 \$0 Y Y Y Y \$0	Clear Air Force Station	AK	February 2007	February 2012	Υ	Y	Υ	\$142,615
Elmendorf Air Force Base AK June 2007 June 2012 Y Y Y X \$\$64,800 Galena Airport (611 Ces) AK December 1999 December 2007 Y Y Y Y \$\$0 King Salmon Airport (611 Ces) AK December 1999 December 2007 Y Y Y Y \$\$0 Maxwell Air Force Base AL September 2000 N/A Y Y Y Y \$\$0 Little Rock Air Force Base AR February 2007 March 2012 Y Y Y Y \$\$0 Davis-Monthan Air Force Base AZ June 2001 June 2011 Y Y Y Y \$\$460,000 Cluke Air Force Base AZ Movember 2006 November 2011 Y Y Y Y \$\$940,000 Naval Space Surveillance Field Station Gila River AZ November 2006 March 2009 Y Y Y Y Y Y Y Y Y Y Y	Eareckson Air Force Station (611 Ces)	AK	December 1999	November 2007	Υ	Υ	Υ	\$18,360
Galena Airport (611 Ces) AK December 1999 December 2007 Y <th< th=""><th>Eielson Air Force Base</th><th>AK</th><th>June 2003</th><th>May 2008</th><th>N</th><th>Υ</th><th>Υ</th><th>\$109,975</th></th<>	Eielson Air Force Base	AK	June 2003	May 2008	N	Υ	Υ	\$109,975
King Salmon Airport (611 Ces) AK December 1999 December 2000 Y Y Y Y Y S Maxwell Air Force Base AL September 2000 N/A Y Y Y Y Y \$0 Davis-Monthan Air Force Base AR February 2007 March 2012 Y Y Y Y Y \$0 Coldwater Air Force Base AZ June 2006 June 2011 Y Y Y Y \$460,000 Luke Air Force Base AZ Movember 2006 November 2011 Y Y Y Y \$460,000 Luke Air Force Base AZ November 2006 November 2011 Y Y Y Y \$940,000 Naval Space Surveillance Field Station Gilla River AZ November 2000 December 2011 Y Y Y Y \$940,000 Beale Air Force Base CA June 2006 December 2011 Y Y Y Y Y \$353,100 Brownfield	Elmendorf Air Force Base	AK	June 2007	June 2012	Υ	Υ	Υ	\$64,800
Maxwell Air Force Base AL September 2000 N/A Y Y Y Y \$	Galena Airport (611 Ces)	AK	December 1999	December 2007	Υ	Υ	Υ	\$0
Little Rock Air Force Base AR February 2007 March 2012 Y Y Y Y Y \$0 Davis-Monthan Air Force Base AZ June 2006 June 2011 Y Y Y Y \$0 Goldwater Air Force Range (Included With Luke Air Force Base) AZ May 2007 May 2012 Y Y Y Y \$460,000 Luke Air Force Base AZ November 2006 November 2011 Y Y Y Y \$940,000 Naval Space Surveillance Field Station Gila River AZ November 2006 December 2011 Y Y Y Y \$940,000 Beale Air Force Base CA June 2006 March 2009 Y Y Y Y Y \$531,600 Brownfield Nsrfs CA December 2006 December 2010 Y Y Y Y \$948,488 March Air Reserve Base CA November 2002 November 2007 Y Y Y Y \$948,488 Milar Point Air	King Salmon Airport (611 Ces)	AK	December 1999	December 2007	Υ	Υ	Υ	\$0
Davis-Monthan Air Force Base AZ June 2006 June 2011 Y Y Y Y \$6 Goldwater Air Force Range (Included With Luke Air Force Base) AZ May 2007 May 2012 Y Y Y Y \$460,000 Luke Air Force Base AZ November 2006 November 2011 Y Y Y Y \$940,000 Naval Space Surveillance Field Station Gila River AZ November 2006 December 2011 Y Y Y Y Y \$940,000 Beale Air Force Base CA June 2006 March 2009 Y Y Y Y \$531,600 Brownfield Nssfs CA December 2006 December 2010 Y Y Y Y \$75,000 Edwards Air Force Base CA November 2007 November 2007 Y Y Y Y \$948,488 March Air Reserve Base CA November 2000 November 2007 N N N N N \$0 Pillar Point Air F	Maxwell Air Force Base	AL	September 2000	N/A	Υ	Υ	Υ	\$0
Coldwater Air Force Range (Included With Luke Air Force Base) AZ May 2007 May 2012 Y Y Y \$460,000 Luke Air Force Base AZ November 2006 November 2011 Y Y Y Y \$940,000 Naval Space Surveillance Field Station Gila River AZ November 2006 December 2011 Y Y Y Y \$531,600 Beale Air Force Base CA June 2006 March 2009 Y Y Y Y \$531,600 Brownfield Nssfs CA December 2006 December 2010 Y Y Y Y \$75,000 Edwards Air Force Base CA November 2002 November 2007 Y Y Y Y \$948,488 March Air Reserve Base CA September 2000 September 2001 Y Y Y Y \$9 \$948,488 Pillar Point Air Force Station CA November 2000 November 2007 N N N N N \$260,000 Vandenber Ai	Little Rock Air Force Base	AR	February 2007	March 2012	Υ	Υ	Υ	\$0
Luke Air Force Base AZ November 2006 November 2011 Y Y Y Y \$940,000 Naval Space Surveillance Field Station Gila River AZ November 2006 December 2011 Y Y Y Y Y Y Y Y Y \$0 Beale Air Force Base CA June 2006 March 2009 Y Y Y Y Y \$531,600 Brownfield Nssfs CA December 2006 December 2010 Y Y Y Y \$75,000 Edwards Air Force Base CA November 2002 November 2007 Y Y Y Y \$948,488 March Air Reserve Base CA September 2005 September 2001 Y Y Y Y \$0 Pillar Point Air Force Station CA November 2000 November 2007 N N N N \$0 Travis Air Force Base CA November 2003 September 2008 Y Y Y Y \$260,000 </th <th>Davis-Monthan Air Force Base</th> <th>AZ</th> <th>June 2006</th> <th>June 2011</th> <th>Υ</th> <th>Υ</th> <th>Υ</th> <th>\$0</th>	Davis-Monthan Air Force Base	AZ	June 2006	June 2011	Υ	Υ	Υ	\$0
Naval Space Surveillance Field Station Gila River AZ November 2006 December 2011 Y Y Y Y \$\$ Beale Air Force Base CA June 2006 March 2009 Y Y Y Y \$\$531,600 Brownfield Nssfs CA December 2006 December 2010 Y Y Y Y \$\$75,000 Edwards Air Force Base CA November 2002 November 2007 Y Y Y Y \$948,488 March Air Reserve Base CA November 2005 September 2010 Y Y Y Y \$0 Pillar Point Air Force Station CA November 2000 November 2007 N N N N \$0 Travis Air Force Base CA November 2003 September 2008 Y Y Y Y \$260,000 Vandenberg Air Force Base CA November 2003 November 2007 N N N N \$985,000 Buckley Air Force Base CO November 200	Goldwater Air Force Range (Included With Luke Air Force Base)	AZ	May 2007	May 2012	Υ	Y	Υ	\$460,000
Beale Air Force Base CA June 2006 March 2009 Y Y Y Y \$531,600 Brownfield Nssfs CA December 2006 December 2010 Y Y Y Y \$55,000 Edwards Air Force Base CA November 2002 November 2007 Y Y Y Y \$948,488 March Air Reserve Base CA September 2005 September 2010 Y Y Y Y \$0 Pillar Point Air Force Station CA November 2000 November 2007 N N N N \$0 Travis Air Force Base CA November 2003 September 2008 Y Y Y Y \$260,000 Vandenberg Air Force Base CA November 1997 November 2007 N N N N \$985,000 Buckley Air Force Base CO November 2005 November 2007 Y Y Y Y \$226,000 Cheyenne Mountain Air Force Station CO March 2002	Luke Air Force Base	AZ	November 2006	November 2011	Υ	Υ	Υ	\$940,000
Brownfield Nssfs CA December 2006 December 2010 Y Y Y Y Y \$75,000 Edwards Air Force Base CA November 2002 November 2007 Y Y Y Y Y Y \$948,488 March Air Reserve Base CA September 2005 September 2010 Y Y Y Y Y Y \$0 Pillar Point Air Force Station CA November 2000 November 2007 N N N N \$0 Travis Air Force Base CA September 2003 September 2008 Y Y Y Y \$260,000 Vandenberg Air Force Base CA November 1997 November 2007 N N N N \$985,000 Buckley Air Force Base CO November 2005 November 2007 Y Y Y Y \$226,000 Cheyenne Mountain Air Force Station CO March 2002 March 2007 Y Y Y Y \$30,000	Naval Space Surveillance Field Station Gila River	AZ	November 2006	December 2011	Υ	Υ	Υ	\$0
Edwards Air Force Base CA November 2002 November 2007 Y Y Y Y \$948,488 March Air Reserve Base CA September 2005 September 2010 Y Y Y Y Y Y Y Y Y Y Y Y Y \$0 Pillar Point Air Force Station CA November 2000 November 2007 N N N N \$0 Travis Air Force Base CA September 2003 September 2008 Y Y Y Y \$260,000 Vandenberg Air Force Base CA November 1997 November 2007 N N N N \$985,000 Buckley Air Force Base CO November 2005 November 2007 Y Y Y Y \$226,000 Cheyenne Mountain Air Force Station CO March 2002 March 2007 Y Y Y Y \$52,000 Peterson Air Force Base CO November 2002 November 2007 Y Y	Beale Air Force Base	CA	June 2006	March 2009	Υ	Y	Υ	\$531,600
March Air Reserve Base CA September 2005 September 2010 Y Y Y Y \$0 Pillar Point Air Force Station CA November 2000 November 2007 N N N \$0 Travis Air Force Base CA September 2003 September 2008 Y Y Y Y \$260,000 Vandenberg Air Force Base CA November 1997 November 2007 N N N \$985,000 Buckley Air Force Base CO November 2005 November 2007 Y Y Y \$226,000 Cheyenne Mountain Air Force Station CO March 2002 March 2007 Y Y Y Y \$52,000 Peterson Air Force Base CO November 2002 November 2007 Y Y Y Y \$30,000	Brownfield Nssfs	CA	December 2006	December 2010	Υ	Υ	Υ	\$75,000
Pillar Point Air Force Station CA November 2000 November 2007 N N N \$0 Travis Air Force Base CA September 2003 September 2008 Y Y Y \$260,000 Vandenberg Air Force Base CA November 1997 November 2007 N N N \$985,000 Buckley Air Force Base CO November 2005 November 2007 Y Y Y \$226,000 Cheyenne Mountain Air Force Station CO March 2002 March 2007 Y Y Y \$55,000 Peterson Air Force Base CO November 2002 November 2007 Y Y Y \$30,000	Edwards Air Force Base	CA	November 2002	November 2007	Υ	Υ	Υ	\$948,488
Travis Air Force Base CA September 2003 September 2008 Y Y Y Y \$260,000 Vandenberg Air Force Base CA November 1997 November 2007 N N N \$985,000 Buckley Air Force Base CO November 2005 November 2007 Y Y Y Y \$226,000 Cheyenne Mountain Air Force Station CO March 2002 March 2007 Y Y Y Y \$52,000 Peterson Air Force Base CO November 2002 November 2007 Y Y Y \$30,000	March Air Reserve Base	CA	September 2005	September 2010	Υ	Υ	Υ	\$0
Vandenberg Air Force Base CA November 1997 November 2007 N N N \$985,000 Buckley Air Force Base CO November 2005 November 2007 Y Y Y Y \$226,000 Cheyenne Mountain Air Force Station CO March 2002 March 2007 Y Y Y Y \$52,000 Peterson Air Force Base CO November 2002 November 2007 Y Y Y \$30,000	Pillar Point Air Force Station	CA	November 2000	November 2007	N	N	N	\$0
Buckley Air Force Base CO November 2005 November 2007 Y Y Y Y \$226,000 Cheyenne Mountain Air Force Station CO March 2002 March 2007 Y Y Y Y \$52,000 Peterson Air Force Base CO November 2002 November 2007 Y Y Y Y \$30,000	Travis Air Force Base	CA	September 2003	September 2008	Υ	Υ	Υ	\$260,000
Cheyenne Mountain Air Force Station CO March 2002 March 2007 Y Y Y \$52,000 Peterson Air Force Base CO November 2002 November 2007 Y Y Y Y \$30,000	Vandenberg Air Force Base	CA	November 1997	November 2007	N	N	N	\$985,000
Peterson Air Force Base CO November 2002 November 2007 Y Y \$30,000	Buckley Air Force Base	CO	November 2005	November 2007	Υ	Υ	Υ	\$226,000
	Cheyenne Mountain Air Force Station	CO	March 2002	March 2007	Υ	Υ	Υ	\$52,000
Shriever Air Force Base CO February 2004 November 2007 Y Y \$41,000	Peterson Air Force Base	CO	November 2002	November 2007	Υ	Υ	Υ	\$30,000
	Shriever Air Force Base	CO	February 2004	November 2007	Υ	Υ	Υ	\$41,000

Air Force, cont.							
Installation Name	State	Most Recent INRMP	Next INRMP Due	Meets Requirements	Coordination with FWS	Coordination with the State	INRMP Funding
U.S. Air Force Academy	CO	September 2003	September 2008	Υ	Υ	Υ	\$2,081,290
Dover Air Force Base	DE	November 2001	November 2006	Y	N	N	\$0
Avon Park Air Force Range	FL	January 2004	January 2009	Y	Υ	Υ	\$964,100
Cape Canaveral Air Force Station	FL	October 2001	November 2007	N	Υ	Υ	\$269,200
Eglin Air Force Base	FL	August 2007	August 2012	Y	Υ	Υ	\$5,607,400
Homestead Air Reserve Base	FL	October 2004	October 2009	Y	Υ	Υ	\$0
Hurlbert Field	FL	October 2001	November 2007	N	Υ	Υ	\$0
MacDill Air Force Base	FL	December 2006	February 2010	Y	Y	Υ	\$80,000
Malabar Transmitter Annex	FL	December 2003	December 2007	N	Υ	Υ	\$50,000
Patrick Air Force Base	FL	October 2001	November 2007	N	Υ	Υ	\$2,863,600
Tyndall Air Force Base	FL	August 2007	August 2012	Y	Υ	Υ	\$48,000
Dobbins Air Reserve Base	GA	September 2007	September 2012	Υ	Υ	Υ	\$125,000
Moody Air Force Base And Grand Bay Air Force Range	GA	September 2001	June 2008	Υ	Y	Υ	\$0
Robins Air Force Base	GA	September 2007	September 2012	Y	Υ	Υ	\$184,000
Andersen Air Force Base	GU	February 2002	November 2007	N	Υ	Υ	\$2,545,860
Hickam Air Force Base	HI	July 2002	November 2007	N	Y	Υ	\$50,150
Kaena Point Sts	HI	November 2003	December 2007	N	Υ	Υ	\$75,000
Wake Island	HI	September 2004	September 2009	Υ	Υ	Υ	\$0
Mountain Home Air Force Base and Saylor Creek Air Force Range	ID	January 2004	January 2009	Υ	Y	Υ	\$360,700
Scott Air Force Base	IL	March 2006	March 2011	Υ	Υ	Υ	\$106,500
McConnell Air Force Base	KS	July 2005	July 2010	Υ	Υ	Υ	\$0
Smoky Hill Air Ground Gunnery Range	KS	March 2007	March 2012	Υ	Y	Υ	\$38,200
Barksdale Air Force Base	LA	January 2003	January 2008	Υ	Υ	Υ	\$70,000
Cape Cod Air Force Station	MA	January 2007	January 2011	Υ	Υ	Υ	\$39,500
Hanscom Air Force Base	MA	November 2001	November 2007	N	Υ	Υ	\$28,900
Otis Air National Guard Base	MA	March 2007	March 2012	Υ	Υ	Υ	\$0
Westover Air Reserve Base	MA	September 2005	September 2010	Υ	Y	Υ	\$0
Andrews Air Force Base	MD	May 2007	May 2012	Y	Y	Y	\$10,000
Alpena Air National Guard Base	MI	June 2007	June 2012	Y	Y	Υ	\$59,600
Selfridge Air National Guard Base	MI	November 2001	January 2008	Υ	Υ	Υ	\$67,500
Whiteman Air Force Base	MO	March 2003	March 2010	Y	Υ	Υ	\$0

Air Force, cont.							
Installation Name	State	Most Recent INRMP	Next INRMP Due	Meets Requirements	Coordination with FWS	Coordination with the State	INRMP Funding
Columbus Air Force Base	MS	November 2006	November 2011	Υ	Υ	Υ	\$13,000
Keesler Air Force Base	MS	November 2006	November 2011	Υ	Υ	Υ	\$5,000
Malmstrom Air Force Base	MT	January 2002	December 2007	Υ	Υ	Υ	\$120,000
Dare County Air Force Range (Included With							
Seymour Johnson Air Force Base)	NC	January 2002	June 2008	Υ	Υ	Υ	\$425,000
Pope Air Force Base	NC	May 2006	May 2011	Υ	Υ	Υ	\$79,000
Seymour Johnson Air Force Base	NC	September 2001	January 2007	Υ	Υ	Υ	\$425,000
Grand Forks Air Force Base	ND	November 2004	November 2009	Υ	Υ	Υ	\$76,630
Offutt Air Force Base	NE	November 2001	May 2008	Υ	Υ	Υ	\$0
New Boston Air Force Station	NH	January 2007	January 2012	Υ	Υ	Υ	\$445,743
McGuire Air Force Base	NJ	April 2002	April 2008	Υ	Υ	Υ	\$0
Warren Grove Air Ground Gunnery Range	NJ	March 2007	March 2012	Y	Υ	Υ	\$0
Cannon Air Force Base	NM	October 2004	October 2009	Y	Υ	Υ	\$30,000
Holloman Air Force Base	NM	October 2001	June 2008	Y	Υ	Υ	\$1,186,980
Kirtland Air Force Base	NM	September 2001	September 2006	Υ	Υ	Υ	\$400,000
Naval Space Surveillance Field Station Elephant Butte	NM	December 2006	December 2011	Υ	Υ	Υ	\$0
Nellis Air Force Base	NV	January 1999	December 2007	N	Υ	Υ	\$1,649,300
Niagara Falls Air Reserve Station	NY	December 2003	December 2008	Υ	Υ	Υ	\$0
Wright-Patterson Air Force Base	ОН	March 2007	March 2012	Υ	Υ	Υ	\$111,000
Altus Air Force Base	OK	February 2002	February 2008	Υ	Υ	Υ	\$0
Tinker Air Force Base	OK	September 2007	October 2012	Υ	Υ	Υ	\$370,000
Vance Air Force Base	OK	February 2002	February 2008	Υ	Υ	Υ	\$0
Charleston Air Force Base	SC	May 2003	May 2008	Υ	Υ	Υ	\$0
McEntire Air National Guard Station	SC	August 2006	August 2011	Y	Y	Υ	\$72,600
Shaw Air Force Base and Poinsette Air Force Range	SC	November 2007	November 2011	Y	Υ	Υ	\$606,000
Ellsworth Air Force Base	SD	January 2006	January 2010	Υ	Υ	Υ	\$0
Arnold Air Force Base	TN	December 2006	December 2011	Y	Y	Υ	\$1,516,000
Dyess Air Force Base	TX	December 2006	January 2011	Y	Υ	Υ	\$35,000
Goodfellow Air Force Base	TX	November 2006	June 2011	Y	Υ	Υ	\$0
Lackland Air Force Base	TX	September 2007	September 2012	Y	Υ	Υ	\$0
Laughlin Air Force Base	TX	November 2001	November 2008	Y	Y	Υ	\$0
Naval Space Survelliance Field Station Lake Kickapoo	TX	December 2006	December 2011	Y	Υ	Υ	\$0
Randolph Air Force Base	TX	June 2005	November 2010	Y	Y	Υ	\$0

Air Force, cont.							
Installation Name	State	Most Recent INRMP	Next INRMP Due	Meets Requirements	Coordination with FWS	Coordination with the State	INRMP Funding
Sheppard Air Force Base	TX	September 2007	November 2012	Υ	Υ	Υ	\$0
Hill Air Force Base And Utah Test and Training Range	UT	August 2007	August 2012	Υ	Y	Y	\$17,400
Langley Air Force Base	VA	June 2007	June 2011	Υ	Y	Υ	\$225,000
Fairchild Air Force Base	WA	May 2005	May 2010	Υ	Y	Υ	\$103,000
McChord Air Force Base	WA	June 2003	June 2008	Υ	Y	Υ	\$105,000
Volk Field and Harwood Weapons Range	WI	November 2001	January 2008	Υ	Y	Υ	\$124,800
F. E. Warren Air Force Base	WY	June 2007	June 2012	Υ	Y	Υ	\$303,500

Figure G-17 DLA Sikes Act Status

Y = Complete

DLA							
Installation Name	State	Most Recent INRMP	Next INRMP Due	Meets Requirements	Coordination with FWS	Coordination with the State	INRMP Funding
Defense Fuel Support Point, San Pedro	CA	September 2002	September 2007	Υ	Υ	Y	\$200,000
Defense Fuel Support Point, Susquehanna	PA	September 2007	September 2012	Υ	Υ	Y	\$0

Y = Complete N = Not Complete, but Required N/A = Not Applicable

N = Not Complete, but Required

N/A = Not Applicable

Defense Environmental Programs G-19