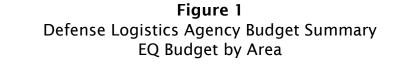
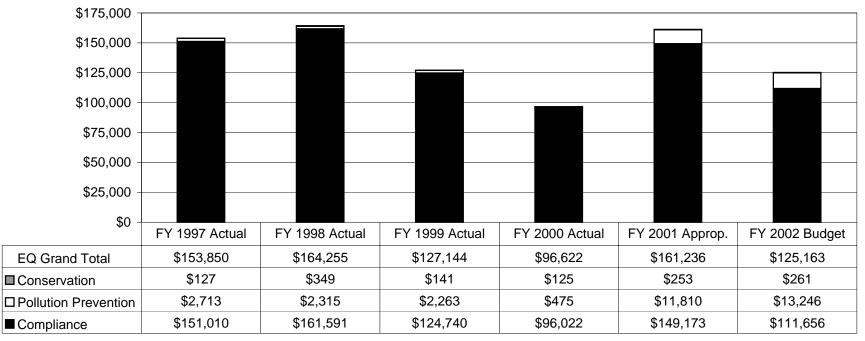
## APPENDIX F Defense Logistics Agency BUDGET SUMMARY

Figure 1 - Defense Logistics Agency Budget Summary EQ Budget by Area	F-2
Figure 2 - Defense Logistics Agency Budget Summary EQ Budget by Appropriation	F-3
Figure 3 - Defense Logistics Agency Budget Summary EQ Recurring Costs	F-4
Figure 4 - Defense Logistics Agency Budget Summary Compliance Recurring	F-5
Figure 5 - Defense Logistics Agency Budget Summary Compliance Nonrecurring	F-6
Figure 6 - Defense Logistics Agency Budget Summary Pollution Prevention Nonrecurring	F-7
Figure 7 - Defense Logistics Agency Budget Summary P2 vs. Compliance	F-8
Figure 8 - Defense Logistics Agency Budget Summary Natural Resources vs. Historical/Cultural Resources	F-9
Figure 9 - Defense Logistics Agency Budget Summary Natural Resource Investment by Category	F-10
Figure 10 - Defense Logistics Agency Budget Summary EQ Overseas Budget	F-11





**EQ Budget by Pillar:** Trends in DLA environmental funding remained fairly constant, except for one major change in reporting, and normal fluctuations in MilCon funding. Defense Reutilization and Marketing Service (DRMS) reimbursable expenses are reported as a major share of the compliance numbers above through FY 1998; however, these expenses duplicated the Military Services' payments to DRMS, and a reporting change was instituted beginning with the FY 1999 actuals. This resulted in about \$65 million not being reported as a DLA cost after FY 1998. At no time did this result in dual funding. The MilCon budget contains spikes of \$32 million in FY 1999 and \$45 million in FY 2001 for necessary environmental projects to support fuel storage and distribution facilities on military installations worldwide.

Defense Logistics Agency Budget Summary Graphs

Current \$000

ТО ТОР

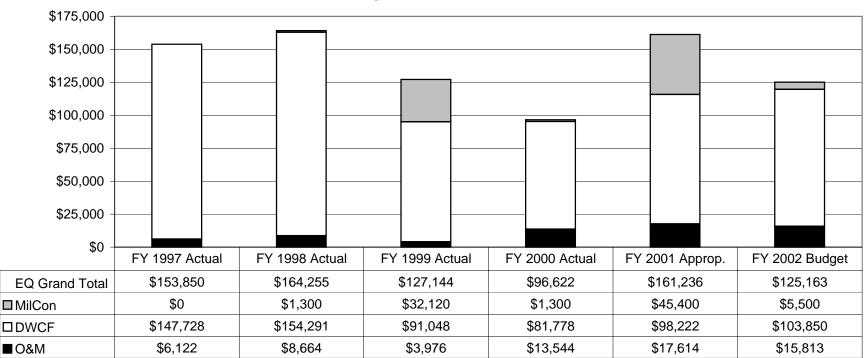
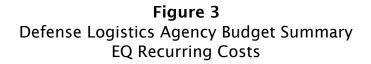


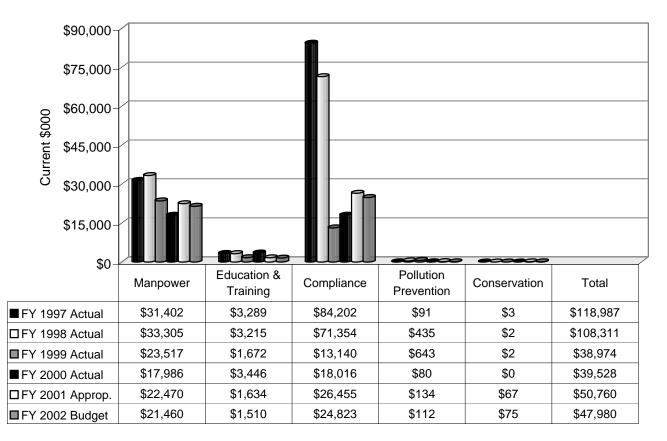
Figure 2 Defense Logistics Agency Budget Summary EQ Budget by Appropriation

**EQ Budget by Appropriation:** Trends in DLA environmental funding remain fairly constant, except for one major change in reporting, and normal fluctuations in MilCon funding. Defense Reutilization and Marketing Service (DRMS) reimbursable expenses are reported as a major share of the compliance numbers above through FY 1998; however, these expenses duplicated the Military Services' payments to DRMS, and a reporting change was instituted beginning with the FY 1999 actuals. This resulted in about \$65 million not being reported as a DLA cost after FY 1998. At no time did this result in dual funding. The MilCon budget contains spikes of \$32 million in FY 1999 and \$45 million in FY 2001 for necessary environmental projects to support fuel storage and distribution facilities on military installations worldwide.

Current \$000







**EQ Recurring Costs:** This graphically demonstrates the impact of eliminating the reporting of DRMS reimbursable hazardous waste disposal costs, beginning with FY 1999. At no time did this result in dual funding.

Defense Logistics Agency Budget Summary Graphs

ТО ТОР

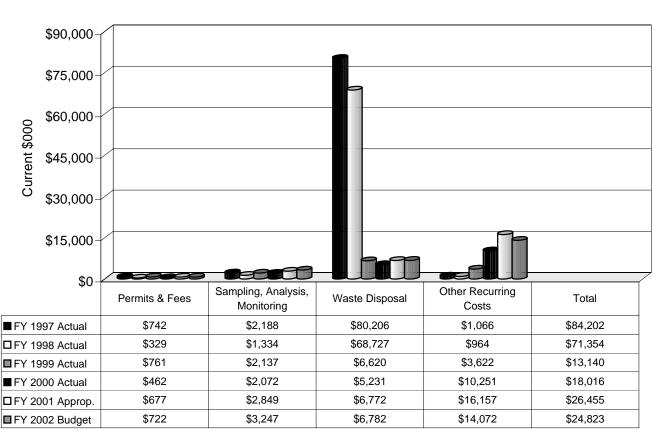
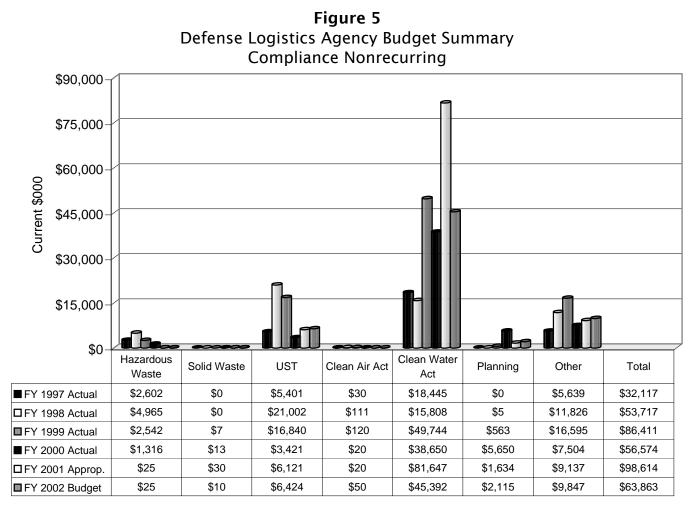


Figure 4 Defense Logistics Agency Budget Summary Compliance Recurring

**Compliance Recurring:** The waste disposal segment graphically demonstrates the impact of eliminating the reporting of DRMS reimbursable hazardous waste disposal costs, beginning with FY 1999. At no time did this result in dual funding.

Defense Logistics Agency Budget Summary Graphs

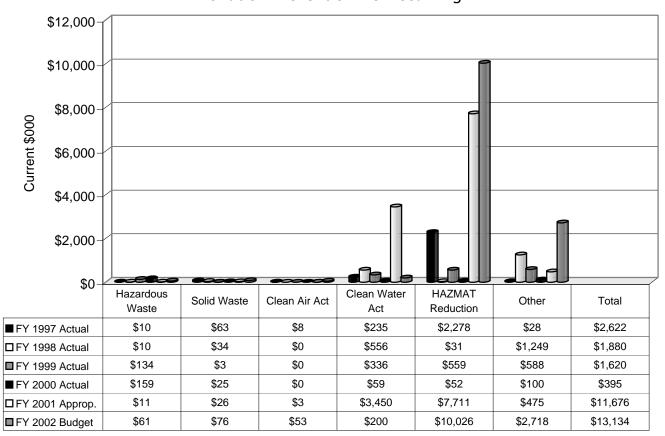




**Compliance Nonrecurring:** Clean Water Act expenses are dominated by Defense Energy Support Center responsibilities for fuel distribution and storage facilities worldwide. The increases beginning in FY 1999 reflect these requirements. The spike in FY 2001 includes \$45 million in MilCon

Defense Logistics Agency Budget Summary Graphs

ТО ТОР



**Figure 6** Defense Logistics Agency Budget Summary Pollution Prevention Nonrecurring

**Pollution Prevention Nonrecurring:** The sharp increases beginning in FY 2001 fund a project to provide regional hazardous material pharmacy services to overseas military installations.

Defense Logistics Agency Budget Summary Graphs



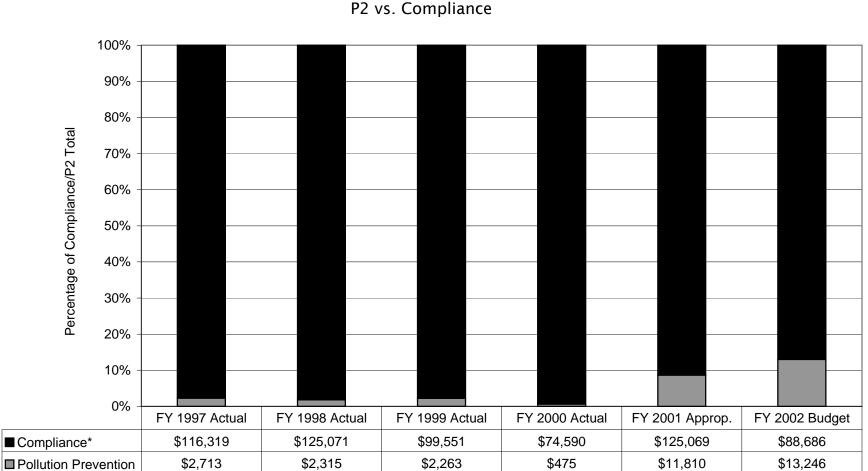



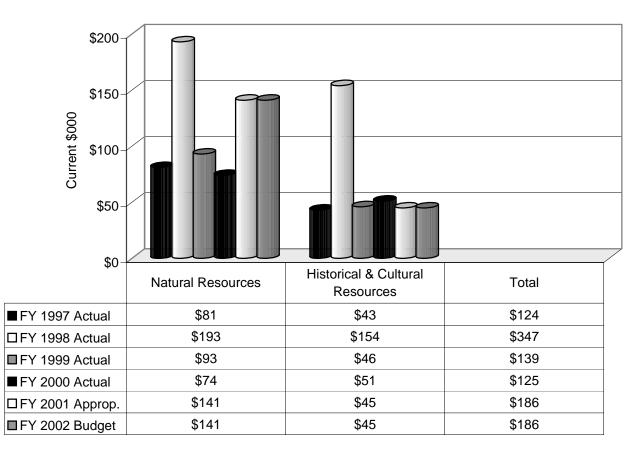
Figure 7 Defense Logistics Agency Budget Summary P2 vs. Compliance

\* Compliance totals do not include Manpower and Education & Training.

Defense Logistics Agency Budget Summary Graphs

ТОТОР

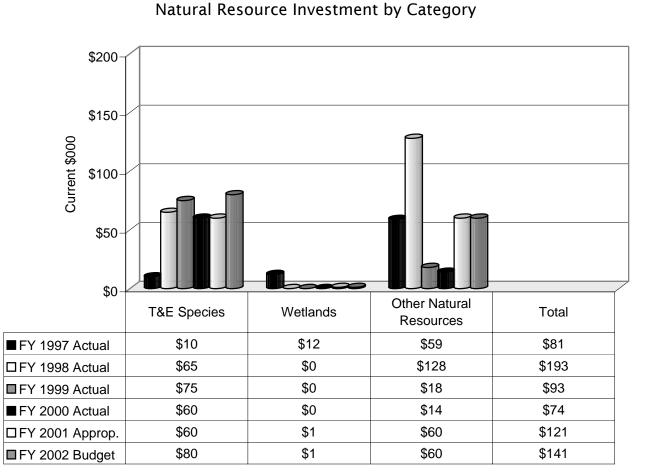




Natural Resources vs. Historical/Cultural Resources: Investments remain low due to the small size of DLA installations.

Defense Logistics Agency Budget Summary Graphs






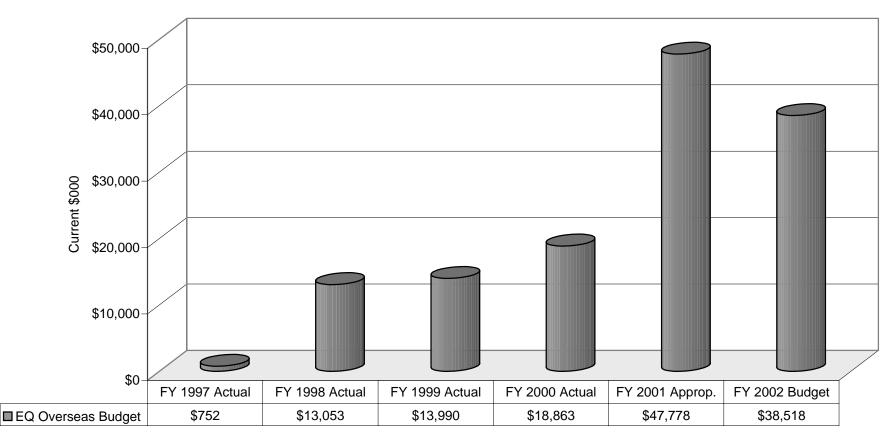
**Figure 9** Defense Logistics Agency Budget Summary

Natural Resource Investment by Category: Investments remain low due to the location and small size of DLA installations.

Defense Logistics Agency Budget Summary Graphs

ТОТОР





**EQ Overseas Budget:** Increases in FY 2001 and FY 2002 are due to major fuels MilCon projects and to the regional hazardous materials pharmacy project mentioned previously.

Defense Logistics Agency Budget Summary Graphs

